

DAILY BULLION REPORT

20 Jan 2025

- BULLDEX
- GOLD
- SILVER



Kedia Stocks & Commodities Research Pvt. Ltd.







BULLDEX SNAPSHOT

Commodity	Expiry	Open	High	Low	Close	% Change
MCXBULLDEX	27-Jan-25	19247.00	19247.00	19135.00	19159.00	-0.60
MCXBULLDEX	24-Feb-25	0.00	0.00	0.00	19330.00	0.16

BULLION SNAPSHOT

Commodity	Expiry	Open	High	Low	Close	% Change
GOLD	5-Feb-25	79150.00	79194.00	78757.00	79023.00	-0.26
GOLD	4-Apr-25	80325.00	80414.00	79724.00	79993.00	-0.57
GOLDMINI	5-Feb-25	79055.00	79149.00	78741.00	79003.00	-0.20
GOLDMINI	5-Mar-25	79809.00	79830.00	79305.00	79564.00	-0.37
SILVER	5-Mar-25	92629.00	92629.00	91168.00	91602.00	-1.29
SILVER	5-May-25	94562.00	94589.00	93182.00	93590.00	-1.23
SILVERMINI	28-Feb-25	92804.00	92804.00	91174.00	91618.00	0.16
SILVERMINI	30-Apr-25	94533.00	94608.00	93206.00	93635.00	7.90

OPEN INTEREST SNAPSHOT

Commodity	Expiry	% Change	% Oi Change	Oi Status
MCXBULLDEX	27-Jan-25	-0.60	-5.88	Long Liquidation
MCXBULLDEX	24-Feb-25	0.16	0.00	Short Covering
GOLD	5-Feb-25	-0.26	-3.38	Long Liquidation
GOLD	4-Apr-25	-0.57	8.84	Fresh Selling
GOLDMINI	5-Feb-25	-0.20	-5.67	Long Liquidation
GOLDMINI	5-Mar-25	-0.37	0.97	Fresh Selling
SILVER	5-Mar-25	-1.29	-0.01	Long Liquidation
SILVER	5-May-25	-1.23	-1.99	Long Liquidation
SILVERMINI	28-Feb-25	-1.23	0.16	Fresh Selling
SILVERMINI	30-Apr-25	-1.19	7.90	Fresh Selling

INTERNATIONAL BULLION SNAPSHOT

Commodity	Open	High	Low	Close	% Change
Gold \$	2703.16	2703.38	2691.38	2696.36	-0.30
Silver \$	30.29	30.35	30.25	30.32	-0.62

RATIOS

Ratio	Price	Ratio	Price	Ratio	Price
Gold / Silver Ratio	86.27	Silver / Crudeoil Ratio	13.63	Gold / Copper Ratio	94.89
Gold / Crudeoil Ratio	11.76	Silver / Copper Ratio	109.99	Crudeoil / Copper Ratio	8.07

Disclaimer: https://tinyurl.com/KediaDisclaimer

kediaadvisory.com













Important levels for Jewellery/Bullion Dealers



Booking Price for Sellers	Booking Price for Buyers
79333.00	78713.00
79543.00	78503.00



Booking Price for Sellers	Booking Price for Buyers
92322.00	90882.00
93082.00	90122.00



Booking Price for Buyers
86.34
86.12



Booking Price for Sellers	Booking Price for Buyers		
2706.20	2680.90		
2719.10	2668.00		



Booking Price for Sellers	Booking Price for Buyers		
30.56	29.74		
30.87	29.43		

Click here for download Kedia Advisory Special Research Reports


















Disclaimer: https://tinyurl.com/KediaDisclaimer











Technical Snapshot



SELL GOLD FEB @ 79150 SL 79350 TGT 78800-78600. MCX

Observations

Gold trading range for the day is 78550-79430.

Gold eases as investors anticipate a wave of policy changes under the incoming Trump administration.

- U.S. inflation data and Fed comments revived hopes the bank might cut interest rates more than once this year.
- U.S. data showed softer than expected core inflation, raising bets on a Fed rate cut.

Gold discounts in India increased to their widest in six months as a rise in domestic prices dampened demand.

OI & Volume



Spread

GOLD APR-FEB	970.00
GOLDMINI MAR-FEB	561.00

Trading Levels

Commodity	Expiry	Close	R2	R1	PP	\$1	\$2
GOLD	5-Feb-25	79023.00	79430.00	79225.00	78990.00	78785.00	78550.00
GOLD	4-Apr-25	79993.00	80735.00	80365.00	80045.00	79675.00	79355.00
GOLDMINI	5-Feb-25	79003.00	79375.00	79190.00	78965.00	78780.00	78555.00
GOLDMINI	5-Mar-25	79564.00	80090.00	79825.00	79565.00	79300.00	79040.00
Gold \$		2696.36	2709.00	2702.62	2697.00	2690.62	2685.00

Disclaimer: https://tinyurl.com/KediaDisclaimer











Technical Snapshot



SELL SILVER MAR @ 92000 SL 92500 TGT 91300-90800. MCX

Observations

Silver trading range for the day is 90340-93260.

Silver dropped as strong economic data highlighting the resilience of the US economy.

The IMF projects global growth of 3.3% for 2025, a slight increase from the 3.2% forecast in October.

Fed Hammack said that inflation remained a problem.

Fed Governor Christopher Waller said three or four cuts could be possible if U.S. economic data weakens further.

OI & Volume



Spread

SILVER MAY-MAR	1988.00
SILVERMINI APR-FEB	2017.00


Trading Levels

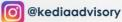
Commodity	Expiry	Close	R2	R1	PP	\$1	\$2
SILVER	5-Mar-25	91602.00	93260.00	92430.00	91800.00	90970.00	90340.00
SILVER	5-May-25	93590.00	95195.00	94390.00	93785.00	92980.00	92375.00
SILVERMINI	28-Feb-25	91618.00	93495.00	92555.00	91865.00	90925.00	90235.00
SILVERMINI	30-Apr-25	93635.00	95220.00	94425.00	93815.00	93020.00	92410.00
Silver \$		30.32	30.41	30.37	30.31	30.27	30.21

Disclaimer: https://tinyurl.com/KediaDisclaimer

kediaadvisory.com









Page No. 5



Gold eases as investors anticipate a wave of policy changes under the incoming Trump administration. However, downside seen limited as U.S. inflation data and dovish comments from a Federal Reserve official revived hopes the central bank might cut interest rates more than once this year. U.S. data showed softer than expected core inflation, raising bets on a Fed rate cut, with rate futures traders pricing in nearly even odds of two cuts by year-end. Echoing this sentiment, Fed Governor Christopher Waller said three or four cuts could be possible if U.S. economic data weakens further.

India discounts widen to 6 – month high, China sees New Year boost - Gold discounts in India widened to six-month highs as a rise in domestic prices dampened demand and jewellers awaited the annual federal budget, while physical gold demand in China was solid ahead of the Lunar New Year festival. Indian dealers offered a discount of up to \$30 per ounce over official domestic prices, up from the last week's discount of \$17. In top consumer China, dealers charged premiums of \$3-\$13 per ounce above international rates, versus discounts of \$2 per ounce to \$9 premium last week. In Singapore, dealers charged par level to a \$1.80 premium. In Hong Kong, gold was sold at par level to a \$2 premium. In Japan, bullion was sold from a discount of \$0.5 to a premium of \$0.5.

China's central bank adds more gold to its reserves in December - China's central bank added gold to its reserves in December for a second straight month, following a resumption in November after a six-month hiatus, official data by the People's Bank of China (PBOC) showed. China's gold reserves stood at 73.29 million fine troy ounces at the end of December from 72.96 million troy ounces a month earlier. The value of China's gold reserves declined to \$191.34 billion at the end of last month from \$193.43 billion at the end of November. The PBOC paused its 18-month gold buying spree in May 2024, which had taken a toll on Chinese investor demand. The bank's decision to resume purchases could boost Chinese investor demand.

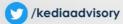
India has slashed its November gold import estimates by an unprecedented \$5 billion - India has slashed its November gold import estimates by an unprecedented \$5 billion, the largest revision for any commodity in history, after errors in preliminary calculations inflated the figure to a record, government data showed. The country's gold imports in November were \$9.84 billion, significantly lower than a preliminary estimate of \$14.8 billion published last month, according to data compiled by the Directorate General of Commercial Intelligence and Statistics (DGCIS). The downward revision in gold imports by \$5 billion would reduce the trade deficit by a similar amount, said a government official. Gold delivered better returns than stocks for Indian investors in 2024, driving increased demand for coins and bars, according to World Gold Council.

Gold Demand in November by Central Banks - Global central banks maintained robust demand for gold in November, collectively adding a net 53 tonnes to their reserves. Emerging markets dominated purchases, with Poland leading by adding 21 tonnes, raising its holdings to 448 tonnes. Uzbekistan increased reserves by 9 tonnes, bringing its total to 382 tonnes. India's Reserve Bank continued its buying streak, adding 8 tonnes in November, with year-to-date purchases at 73 tonnes and total holdings at 876 tonnes. Kazakhstan, Jordan, Turkey, Ghana, and the Czech Republic also added to their reserves, contributing smaller amounts. Notably, the Czech National Bank marked 21 consecutive months of buying. On the selling side, the Monetary Authority of Singapore reduced its holdings by 5 tonnes, bringing year-to-date net sales to 7 tonnes and reserves to 223 tonnes.

Disclaimer: https://tinyurl.com/KediaDisclaimer

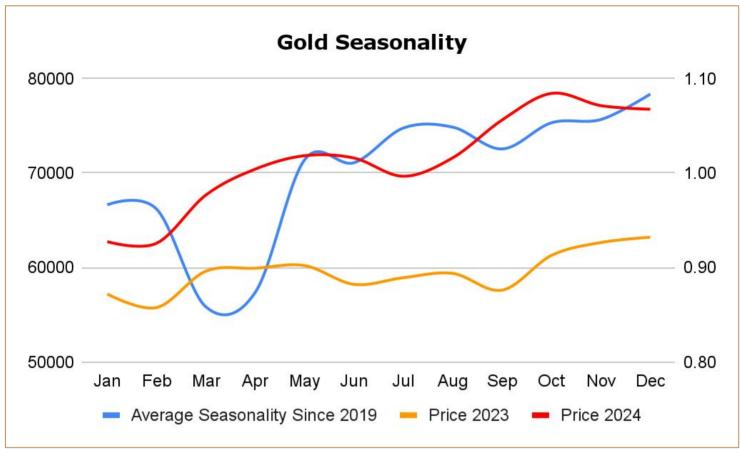


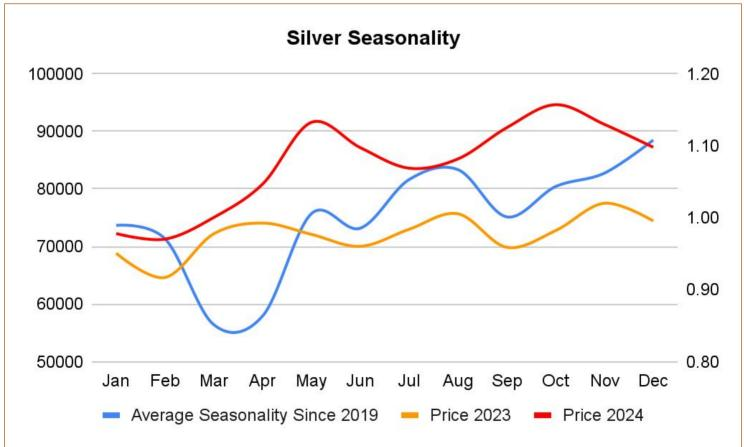












Disclaimer: https://tinyurl.com/KediaDisclaimer

kediaadvisory.com





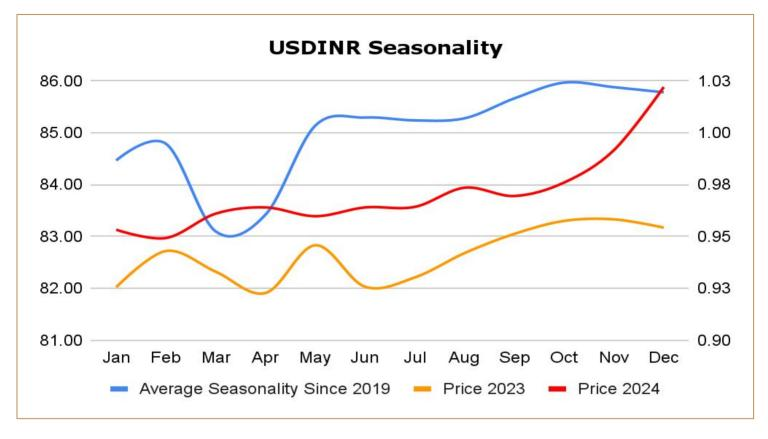




USDINR Seasonality & Economical Data

20 Jan 2025





Weekly Economic Data

Date	Curr.	Data
Jan 20	EUR	German PPI m/m
Jan 20	All	WEF Annual Meetings
Jan 20	EUR	Eurogroup Meetings
Jan 20	USD	Bank Holiday
Jan 21	All	WEF Annual Meetings
Jan 21	EUR	German ZEW Economic Sentiment
Jan 21	EUR	ZEW Economic Sentiment
Jan 21	EUR	ECOFIN Meetings
Jan 22	All	WEF Annual Meetings
Jan 22	EUR	German Buba Monthly Report
Jan 22	USD	CB Leading Index m/m
Jan 22	EUR	ECB President Lagarde Speaks
Jan 23	All	WEF Annual Meetings

Date	Curr.	Data
Jan 23	USD	Natural Gas Storage
Jan 23	USD	Crude Oil Inventories
Jan 24	EUR	French Flash Manufacturing PMI
Jan 24	EUR	French Flash Services PMI
Jan 24	EUR	German Flash Manufacturing PMI
Jan 24	EUR	German Flash Services PMI
Jan 24	EUR	Flash Manufacturing PMI
Jan 24	EUR	Flash Services PMI
Jan 24	All	WEF Annual Meetings
Jan 24	EUR	ECB President Lagarde Speaks
Jan 24	USD	Flash Manufacturing PMI
Jan 24	USD	Flash Services PMI
Jan 24	USD	Existing Home Sales

Disclaimer: https://tinyurl.com/KediaDisclaimer

kediaadvisory.com









This Report is prepared and distributed by Kedia Stocks & Commodities Research Pvt Ltd. Our SEBI REGISTRATION NUMBER - INH000006156. for information purposes only. The recommendations, if any, made herein are expressions of views and/or opinions and should not be deemed or construed to be neither advice for the purpose of purchase or sale through KSCRPL nor any solicitation or offering of any investment /trading opportunity. These information/opinions/ views are not meant to serve as a professional investment guide for the readers. No action is solicited based upon the information provided herein. Recipients of this Report should rely on information/data arising out of their own investigations. Readers are advised to seek independent professional advice and arrive at an informed trading/investment decision before executing any trades or making any investments. This Report has been prepared on the basis of publicly available information, internally developed data and other sources believed by KSCRPL to be reliable. KSCRPL or its directors, employees, affiliates or representatives do not assume any responsibility for or warrant the accuracy, completeness, adequacy and reliability of such information/opinions/ views. While due care has been taken to ensure that the disclosures and opinions given are fair and reasonable, none of the directors, employees, affiliates or representatives of KSCRPL shall be liable for any direct, indirect, special, incidental, consequential, punitive or exemplary damages, including lost profits arising in any way whatsoever from the information/opinions/views contained in this Report. The possession, circulation and/or distribution of this Report may be restricted or regulated in certain jurisdictions by appropriate laws. No action has been or will be taken by KSCRPL in any jurisdiction (other than India), where any action for such purpose (s) is required. Accordingly, this Report shall not be possessed, circulated and/ or distributed in any such country or jurisdiction unless such action is in compliance with all applicable laws and regulations of such country or jurisdiction. KSCRPL requires such a recipient to inform himself about and to observe any restrictions at his own expense, without any liability to KSCRPL. Any dispute arising out of this Report shall be subject to the exclusive jurisdiction of the Courts in India.



KEDIA STOCKS & COMMODITIES RESEARCH PVT LTD

Mumbai, India

SEBI REGISTRATION NUMBER - INHO00006156

For more details, please contact: +91 93234 06035 / 96195 51022

Email: info@kediaadvisory.com

Regd.Off.: 1, 2, 3 & 4, 1st Floor, Tulip Bldg, Flower Valley Complex, Khadakpada Circle, Kalyan-(W), Mumbai-421301